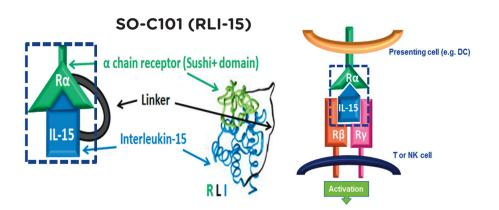
# Open-label phase I/lb study of SO-C101 as monotherapy and in combination with pembrolizumab in patients with selected advanced/metastatic solid tumors

## Aurelien Marabelle<sup>1</sup>, Stephane Champiat<sup>1</sup>, Elena Garralda<sup>2</sup>, Irene Brana<sup>2</sup>, Filip Janku<sup>3</sup>, Anjali Raina<sup>3</sup>, Richard Sachse<sup>4</sup>, David Bechard<sup>5</sup>, Radek Spisek<sup>6</sup>, Inna Krasnopolskaya<sup>7</sup>, Stefano Ferrara<sup>4</sup>, Patricia LoRusso<sup>8</sup>, SC103 Investigators

1. Institute Gustave Roussy, Villejuif, France; Institut de Cancerologie, Gustave Roussy, Villejuif, France; 2. Hospital Universitari Vall d'Hebron, Vall d'Hebron University Hospital, Barcelona, Spain; 3. Department of Investigational Cancer Therapeutics, MD Anderson Cancer Center, Houston, TX; The University of Texas MD Anderson Cancer Center, Investigational Cancer Therapeutics (Phase I Clinical Trials Program), Houston, TX; 4. SOTIO Biotech AG, Basel, Switzerland; 5. Cytune Pharma, Nantes, France; 6. SOTIO a.s. Prague, Czech Republic 7. SOTIO LLC, Moscow, Russian Federation; 8. Yale University School of Medicine, New Haven, CT

### Background

IL-15 is a member of the common y-chain family of cytokines that shares functional activities with IL-2. SO-C101 is a superagonist fusion protein of IL-15 and the IL-15 receptor  $\alpha$  sushi<sup>+</sup> domain. SO-C101 stimulates the proliferation and the cytotoxic activity of NK cells and memory CD8<sup>+</sup> T cells.



In pre-clinical studies SO-C101 promoted expansion and activation of human. murine and cynomolgus monkey NK and CD8<sup>+</sup> T cells. NK and CD8<sup>+</sup> T cell activation correlated with potent monotherapy anti-cancer activity of SO-C101 in metastatic and solid tumor models. The combination of an anti-PD-1 or of anti-cancer monoclonal antibodies with SO-C101 augmented the anti-tumor responses in mouse models. A clinical study was initiated in June 2019 to investigate SO-C101 as monotherapy and in combination with pembrolizumab.

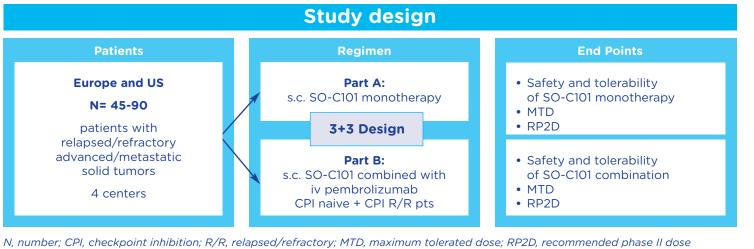
## **Methods**

The phase 1/1 b study currently on-going is a multicenter, open-label, dose escalation study for patients with selected advanced/metastatic solid tumors. The study consists of 2 parts: Part A - dose escalation of SO-C101 administered SC as monotherapy; Part B - dose escalation of SO-C101 administered SC in combination with pembrolizumab. Study objectives are to define the maximum tolerated dose (MTD) and/or recommended phase 2 dose (RP2D) of SO-C101 in both parts.

#### **Key Inclusion criteria**

- Histologically or cytologically confirmed advanced and/or metastatic solid tumors who are refractory or intolerant to existing therapies
- Have recovered from the side effects from prior treatments to grade  $\leq 1$  toxicity
- Adequate hematological, cardiovascular, hepatic and renal functions
- Adequate laboratory parameters
- Accessible tumor tissue available for fresh biopsy
- ECOG Performance Status 0-1
- Measurable disease per iRECIST

- Key Exclusion criteria
- Patient with untreated CNS metastases and/or leptomeningeal carcinomatosis Any active autoimmune disease (AD) or history
- of syndrome that required systemic steroids (except of allowed doses) or immunosuppressive medication
- Prior exposure to the drugs that are agonist of IL-2 or IL-15



#### Dosing schedule:

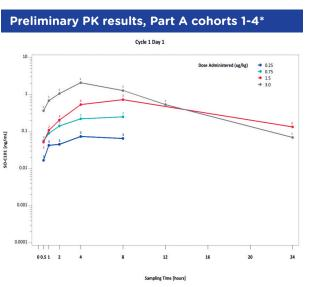
Part A (SO-C101 monotherapy): SO-C101 s.c. on day 1, 2, 8 and 9 of each 21 day cycle;

Part B (SO-C101 in combination with pembrolizumab): SO-C101 s.c. on day 1, 2, 8 and 9 and pembrolizumab i.v. 200 mg on day 1 of each 21 Day cycle

## **Preliminary results**

- Part A by the cut-off date, enrollment at dose level 6 with 9 µg/kg was completed, 20 patients were treated in total in 6 cohorts, 3 patients are ongoing, no DLT was observed by the cut-off date.
- Part B by the cut-off date 3 patients treated at dose level 1; 1 patient is ongoing; no DLT was observed by the cut-off date. Patients were aged between 31 and 80 years at enrollment.
- Duration of treatment ranged from 14 days to 133 days at cut-off date.
- SO-C101 was well tolerated. No DLT was observed. No evidence of immune-mediated AEs or organ-related inflammation (e.g. colitis, dermatitis, hepatitis, pneumonitis and dermatitis).
- Preliminary PK results showed the PK profile to be dose-proportional, with a Tmax of approximately 5 6 hours after administration and  $T\frac{1}{2}$  approximately 4 hours.
- Preliminary PD analysis showed dose dependent NK and CD8<sup>+</sup> T cell activation.

Adverse	Number	Severity	Resolved
event	of patients	CTCAE v5.0	/ ongoing
Injection site reaction	10/16	1	Resolved
Localized rash	2/16	1	Resolved
Pruritus	1/16	2->1	Ongoing
Fever, chills, flu-like	9/16	1-2	Resolved
syndrome			
Hypotension	2/16	2	Resolved
Bilirubin increased	1/16	2->1	Gilbert Syndrome
Nausea, Vomiting	3/16	1	Resolved
Myalgia	1/16	1	Resolved
Asthenia	4/16	1-2	Resolved/Resolving
Dyspnea	1/16	1	Resolved
Generalized tremor	1/16	2	Resolved
Lymphopenia (transient)	6/16	1-2 (2pts)	Resolved
		3-4 (4pts)	
Neutropenia	1/16	3	Resolved
Thrombocytopenia	1/16	3->1	Resolved



Time point 12 h measured from cohort 4; *Time points 16 and 20 h measured from cohort 5* 

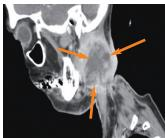


## **Preliminary efficacy**

A preliminary efficacy signal has been observed in patient 62 y.o., female with skin squamous cell carcinoma in Part A (monotherapy with SO-C101), initial diagnosis from 2014, refractory to anti-PD1 therapy. Previous treatments: Radiotherapy 2014; Docetaxel, Cisplatin, and Cetuximab (03 - 06/2019), Cemiplimab (01-04/2020)

Screening

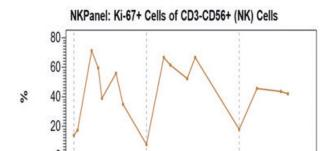






12 weeks

thy and liver segment III)



Patient started treatment with 6µg/kg on 04 June 20.

• CT at 6 weeks: 40 mm ø, Stable disease (-20%)

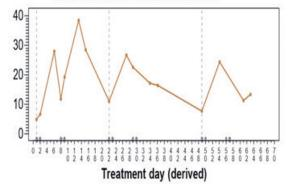
• CT at 12 weeks: 26 mm ø, Partial response (-49%)

71% of activated NK cells. 38% activated CD8<sup>+</sup> T cells

Treatment day (derived)

• Reduced need for pain killers and opioids after 2 treatment cycles

CD8Panel: Ki-67+ Cells of CD8+ Cells



## Results

• CT at screening: Target lesion: 50 mm ø (3 non target lesions: left and right cervical lymphadenopa-

To date, 20 patients were treated in 6 escalating dose levels in Part A and 3 patients in Part B. Current dose level in Part A is 6 and 2 - in Part B. So far treatment was safe, no DLTs observed. MTD or RP2D dose not yet reached. SO-C101 has been well tolerated, no specific side effects, e.g. no signs of vascular leakage, no systemic skin reactions. The study will proceed to reach a RP2D in both monotherapy and combination with pembrolizumab. Expansion of the study in selected indications is warranted.